### Contents

#### **PREFACE** *ix*

#### ACKNOWLEDGMENTS xi

- **1** Introduction to the Arthropods 1
- 2 What One Sees on the Outside—External Features of Insects 14
- **3** The Internal Organization 39
- 4 Growth and Metamorphosis 58
- 5 The Arachnids—Spiders, Scorpions, Mites, and Other Eight-Legged Wonders 75
- 6 The "Other" Arthropods 119
- 7 Oldies but Goodies 136
- 8 Insects Fly! 144
- 9 Jumpers and Strollers—Grasshoppers, Crickets, and Walkingsticks 155
- 10 Variety Is the Spice of Life—Some Minor, but Interesting, Insect Orders 171
- 11 Roach Cities and Assassin Cousins 182
- 12 Lousy Nitpickers 202
- 13 Life on an All-Fluid Diet 212
- 14 Insect Bruisers and Their Lacewinged Cousins 252
- 15 City Builders That Rule 296
- 16 Scale-Winged Beauties and Custom Homebuilders 339

- 17 "Gift" Bearers of Plague—or a Plump Insect Wedding Present 377
- 18 Marvels of the Air—Two-Winged Wonders 387

APPENDIX I: STATE INSECTS 425 APPENDIX II: LARGEST ARTHROPODS 431 APPENDIX III: SUMMARY OF FEATURES OF THE HEXAPOD ORDERS 435 GLOSSARY 459 INDEX 475

## Introduction to the Arthropods

## What Is an Arthropod?

The subjects of this book are the arthropods that live among us, primarily the insects but also some of their relatives, such as arachnids, millipedes, centipedes, and a few crustaceans. When formally classified, these animals are placed in the phylum Arthropoda, which comprises a huge number of species with a tremendous diversity of forms and habits. Nonetheless, all arthropods share certain features that together define them as a distinct form of life:



(b)



#### **FIGURE 1-1**

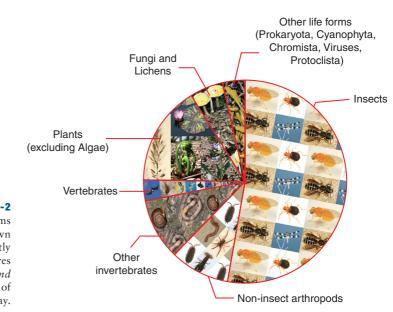
Three representative arthropods. (a) Dragonfly (insect), (b) julid millipede, and (c) windscorpion (arachnid). All show the basic external features of arthropods including an exoskeleton, segmentation of the body, jointed appendages, and a body design that is bilaterally symmetrical. Photograph of the dragonfly courtesy of Brian Valentine; photograph of the millipede courtesy of Jim Kalisch/ University of Nebraska; photograph of the windscorpion by Jack Kelly Clark and provided courtesy of the University of California IPM Program.

- All arthropods have a body supported by a hardened external skeleton (exoskeleton), a reverse type of engineering compared to our internal skeleton. To allow growth, this exoskeleton must be periodically shed, and a new one rebuilt.
- The body of an arthropod is divided into segments, a feature shared by some other animal groups, such as earthworms (phylum Annelida) and velvet worms (phylum Onychophora).
- The appendages of arthropods—their legs, antennae, and mouthparts—are jointed. This is the feature that defines the phylum. (In Greek, arthropod means "jointed foot.")
- Internally, the nerve cord runs along the lower (ventral) part of the body and is not enclosed in a protective spinal column. These features contrast with those found in phylum Chordata to which we belong.
- Blood is moved by the aid of a tube-like heart, located along the back (dorsal) part of the body.
- The overall body arrangement is **bilaterally symmetrical**, so that, if the body were cut through the center from head to tail, the two halves would be a mirror image of one another.

## The Diversity and Abundance of Arthropods

The arthropods are, by far, the most diverse life form on the planet. Insects alone, with approximately 970,000 known species, comprise over one-half of all kinds of life known to occur on the planet. Yet despite the impressive numbers, these reflect only "known species," ones that have been suitably described in the scientific literature and accepted as distinct species. This number represents only a small fraction of the number of species estimated to be present on the planet today. This number is also a tiny fraction of all the insects that ever were on the planet. It has been suggested that perhaps 95% of all insects that have ever existed, since their first appearance some 400 million years ago (mya), are now extinct.

Today, the number of insect species thought to occur is often estimated at about four to five million species. The great majority of these, at least 80%, remain unknown to science so far. Progress is being made to close this gap, with over 7,000 new insect



#### **FIGURE 1-2**

The relative number of different kinds of life forms known on Earth, based on the number of known species. Of the approximately 1.9 million presently recognized species, just over half are insects. Figures based on *Numbers of Living Species in Australia and the World*, 2nd ed. (2009). Photographs courtesy of Tom Murray.

#### INTRODUCTION TO THE ARTHROPODS

3

species being described annually, over 20 per day on average. At this rate of new discovery, impressive as it is, perhaps we can expect a full catalog of the five million insects to be ready in about 550 years or so.

A much more difficult question to answer is "How abundant are insects and other arthropods in terms of total population numbers?" One of the problems is that the overwhelming number of arthropods are minute and live in soil. For example, one of the first attempts at counting all of the arthropods in a sample of soil was done in an English pasture during November 1943. About 2.5 billion arthropods were estimated per hectare, with mites comprising some 62% and springtails 23% of the total number. On the basis of surveys such as this it has been estimated that the insects, springtails, mites, and other land-dwelling arthropods outnumber humans by as much as 250 million to 1. Furthermore, these arthropods collectively comprise over 80% of the total biomass of the terrestrial animals, far outweighing all the other land dwellers such as earthworms, reptiles, birds, and mammals.



#### (a)



(b)

(a and b) Springtails and soil-dwelling mites are the most abundant kinds of animal life on the planet. A billion or more may typically be found in a hectare of fields, pasture, or lawn. Photographs courtesy of Brian Valentine.

# The Many Roles of Arthropods

**FIGURE 1-3** 

If all mankind were to disappear, the world would regenerate back to the rich state of equilibrium that existed ten thousand years ago. If insects were to vanish, the environment would collapse into chaos. (E. O. Wilson, *The Diversity of Life*)

Although small in size, arthropods, in their tremendous numbers, collectively account for the most biomass of all land animals. In the Amazon rain forest, the weight of just one family of insects, the ants, is estimated to be four times more than all the mammals, birds, fish, reptiles, and amphibians combined. Furthermore, the roles of arthropods in ecosystems are myriad, but central to the functioning of planet Earth:

**Pollination of flowering plants.** Insects are essential to the pollination of most flowering plants, and many of the flowering plants are the result of **coevolution** with their insect pollinators. The tremendous variety of flower types reflect different ways that plants have evolved to more efficiently attract pollinators. In response, new species of insects have arisen to better exploit these sources of nectar and pollen. In addition to native plants, essentially all fruits, vegetables, and many of the forage crops (e.g., clover, alfalfa) are dependent on insects to produce seed.



#### **FIGURE 1-4**

A leafcutter bee pollinating sweet pea. Many plants are dependent on insects for their pollination. Photograph by Whitney Cranshaw/Colorado State University.

- Recycling plant and animal matter. Many insects develop by feeding on dead plant matter, dead animal matter, or animal dung. In this role, they function as macrodecomposers that are in the first-line "clean-up crew" essential to the recovery and recycling of nutrients. Through insect feeding, these substances are broken down into much smaller particles and partially digested, which greatly accelerates the process of decay that frees the nutrients to nourish later generations of plants. In the absence of insects, nutrient-recycling systems break down and organic matter accumulates.
- Soil formation and mixing. The great majority of terrestrial arthropods live within the soil. These animals help to turn the soil and incorporate organic matter and nutrients. The impacts of these activities can be very dramatic, with some of the social insects (e.g., the ants and termites) moving and mixing tremendous amounts of soil as they tunnel. These processes are critical to soil formation and the maintenance of soil fertility. Without these insects, plant growth would be reduced and restricted.
- Centrality to animal food chains. Through their feeding activities, plant-feeding insects (about 25% of the species on the planet) convert plant biomass to animal biomass. In turn, these creatures serve as the primary source of food for other insects (another 25% of the planet's species) and for many birds, fish, and mammals



#### **FIGURE 1-5**

Blow flies colonizing fresh carrion. Insects help in the decomposition of dead plant and animal matter and have central roles in the cycling of nutrients in natural systems. Photograph by Whitney Cranshaw/Colorado State University.



#### **FIGURE 1-6**

Mound-building termites are central to soil formation and mixing in large areas of Africa. Photograph courtesy of USDA APHIS PPQ Archives/Bugwood.org.

#### INTRODUCTION TO THE ARTHROPODS

that are, in turn, food for yet still more animals. Thus, plant-eating insects are the critical link between plants and much of the rest of animal life on Earth (including humans).



#### **FIGURE 1-7**

Many types of wildlife utilize insects as an important part of their diet. Photograph courtesy of David Leatherman.

Maintenance of plant communities. Although the effects of large plant-feeding mammals are conspicuous, it is the activities of insects that most often determine what plant life is present. Insects do this in many ways, including feeding on plants (**phytophagy**), feeding on seeds, pollination, and dispersing seeds.



#### **FIGURE 1-8**

Through their foraging activities, leafcutting ants can have dramatic effects on the kinds of plant life that occur. Photograph courtesy of Ronald F. Billings/Texas Forest Service/Bugwood.org. Unfortunately, most people recognize only those arthropods that are directly and immediately affecting human activities. These species are often considered negatively, as competitors, because of their ability to cause several types of harm-destruction of crops, damage to stored products or structures, transmission of plant and animal pathogens, and stings or bitesor merely some degree of annoyance. Those that do affect us in these ways are judged to be "pests," a subjective and very flexible term that is defined by how much impact they are personally perceived to have. It is important to keep in mind that only a tiny fraction of all arthropods are ever elevated to this infamous status. A listing of all insects worldwide that are considered pests for one reason or another would include fewer than 10,000 species, approximately 1% of the total number of known insect species. A list of species that are directly beneficial to humans may be larger by an order of magnitude.

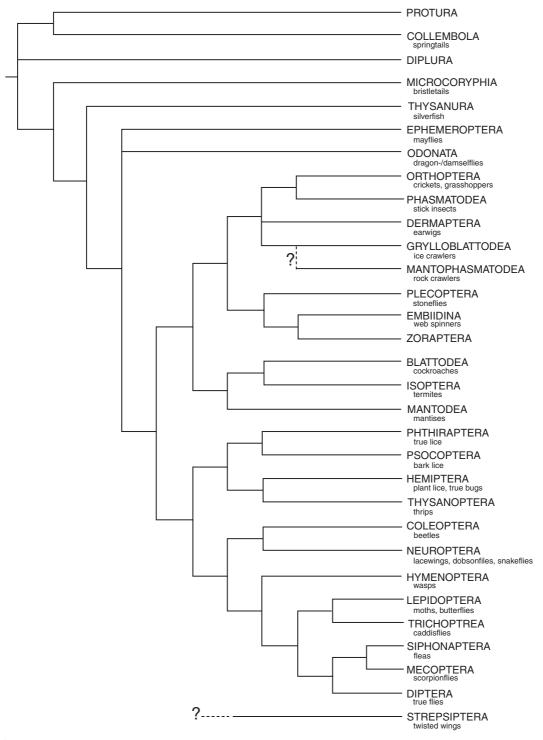
All too often people try to separate the insect world into "good bugs" and "bad bugs." Alternatively, one often hears the question "What good is this insect/scorpion/spider?" These types of categorizations fail to recognize the tremendous importance of the arthropods to the functioning of this planet, usually in ways we little understand. It is perhaps important to keep in mind the words of pioneer conservationist/naturalist John Muir: "When we try to pick out anything by itself, we find it hitched to everything else in the Universe."

Insects are neither good nor bad. They are, along with all other extant life forms, a representation of the latest expression of what has evolved on Earth.

## Classification of the Arthropods

In the classification of biological organisms, all life forms are grouped according to how related they are, usually based on physical features. Within this organization, all life forms are arranged in a series of subgroupings that become increasingly specialized. This science of classification is known as **taxonomy** and is conducted by specialists known as **taxonomists**. Closely associated with taxonomy, and often guiding the classification arrangements, is the science of **systematics** that seeks to determine the relatedness of different life forms. Systematists make extensive use of the fossil records of extinct species along with all





#### FIGURE 1-9

A diagram of a proposed phylogenetic relationship of the insect orders. Phylogenetics is the study of the evolutionary relations between organisms, and in a diagram such as this the orders that are most closely clumped are most closely related. Phylogenetics is a very active field that has been greatly aided by genetics. With new information, evolutionary relationships and taxonomic groupings are constantly being reevaluated, and changes in taxonomic arrangement are frequent. (Modified from Grimaldi and Engel, 2005.)

### INTRODUCTION TO THE ARTHROPODS

manner of biological features of present (extant) species. Increasingly, genetics also guides systematics. The powerful new tools that allow sequencing of genes are producing a revolution in the systematics of insects (and many other organisms) during which we are seeing many taxonomic arrangements being modified and many new species being recognized.

Using this system, all animals are classed together within the broadest type of grouping, a kingdom—specifically the kingdom Animalia. The kingdom containing all animals is next subdivided into various phyla (singular, phylum), one of which is Arthropoda-the arthropods that are the focus of this book. (Examples of some other animal phyla include Annelida, the segmented worms; Nematoda, the round worms; Mollusca, the mollusks; and Chordata, the animals with a hollow, ventral nerve cord, which includes humans.) In turn, a phylum is subdivided into sections, each known as a class. Four classes of arthropods (millipedes, centipedes, arachnids, hexapods/insects) are the primary focus of this

book. Also discussed, in part, are a group of arthropod classes collectively known as crustaceans (subphylum Crustacea).

The classes are subdivided into orders. For example, once you have identified something as an insect (from the class Hexapoda), the next grouping is the order of insects where it has been placed. Butterflies and moths, insects that have characteristic scale-covered wings, are placed by taxonomists in the order Lepidoptera. Beetles that have a hardened front pair of wings are in the order Coleoptera, while the flies, with their unique single pair of wings, are classified in the order Diptera. Because of differences in how scientists classify the insects, you may see some differences in the number of and names for the orders among the many books describing insect life and in their names. The classification system used for this book follows that of the 7th edition of Borror and DeLong's Introduction to the Study of Insects (2005), which lists in the class Hexapoda 28 orders of insects and 3 orders of entognathous hexapods.



(a)



(b)




**FIGURE 1-10** 

(a-c) Representatives of three insect orders: sulfur butterfly (Lepidoptera), blatellid cockroach (Blattodea), and ground beetle (Coleoptera). Photographs courtesy of David Cappaert/Michigan State University/Bugwood.org, Ken Gray/Oregon State University, and Jim Kalisch/University of Nebraska, respectively.

Orders are subdivided into families, scientific names usually ending in "idae." For example, the beetles (order Coleoptera) are divided into scores of families, including lady beetles (Coccinellidae),

weevils and bark beetles (Curculionidae), and leaf beetles (Chrysomelidae). Each family is divided into genera (singular genus), and each genus into various species.




#### **FIGURE 1-11**

(a-c) Representatives of three families within the order Coleoptera (beetles): lady beetle (Coccinellidae), weevil (Curculionidae), and darkling beetle (Tenebrionidae). Photographs courtesy of Whitney Cranshaw/Colorado State University, Brian Valentine, and Jim Kalisch/University of Nebraska, respectively.

Each species of insect, as well as all other life forms, has its own scientific name. This name is constructed by combining the genus name and what is known as the specific epithet. The genus name is capitalized, the specific epithet is not, and both are written in italics. For example, the scientific name of the house fly is *Musca domestica* and that of the tomato hornworm is Manduca quinquemaculata. The idea of

giving each species a scientific name that is universally recognized was formalized by Carolus Linnaeus (sometimes Anglicized as Carl Linnaeus), a Swedish physician and biologist (1707–1778). The outline he developed, published in the book Systema Naturae (1st edition 1735), was revolutionary and remains the fundamental framework whereby all living organisms are classified, based on shared features.



**FIGURE 1-12** 


(a-c) Representatives of three different species within the beetle family Coccinellidae (lady beetles): Hippodamia parenthesis, Harmonia axyridis, Coleomegilla maculata. Photographs by Whitney Cranshaw/Colorado State University.

#### INTRODUCTION TO THE ARTHROPODS

Since each scientific name has two parts, it is described as **binomial nomenclature**. This has become the universally recognized standard for discussing the identity of different organisms in a world that shares few other common languages. In the formal naming of an organism, the person who originally described it is also placed at the end of the name. Therefore in the scientific literature the house fly would be *Musca domestica* Linnaeus and the tomato hornworm *Manduca quinquemaculata* (Haworth), recognizing that these two insects were originally described by Linnaeus and Haworth, respectively. In this book, the descriptor names are left out for simplification, not to diminish in any way the contributions of those who took it upon themselves to first identify the insect as being a unique species.

Several mnemonic phrases have been developed to help reinforce learning of the basic taxonomic groups—kingdom, phylum, class, order, family, genus, species—including the following:

King Philip cuts open five green snakes. Kings play cards on fat green stools. Kings play chess on Fridays, generally speaking. King Philip cried out—"for goodness sake!"



#### **FIGURE 1-13**

TABLE 1-1 Taxonomic position of the honey bee, Apis mellifera Linnaeus, and the southern black widow, Latrodectus mactans (Fabricius).<sup>‡</sup>

The principles that guide the classification of living organisms was first formalized in the book *Systema Naturae*, written by Carolus Linnaeus (1707–1778). Painting by Alexander Roslin.



**FIGURE 1-14** The honey bee, *Apis mellifera* Linnaeus. Photograph courtesy of Joseph Berger/Bugwood.org.

Phylum-Arthropoda

Class—Hexapoda

#### SOUTHERN BLACK WIDOW (COMMON NAME)<sup>†</sup>



**FIGURE 1-15** The southern black widow, *Latrodectus mactans* (Fabricius). Photograph courtesy of Clemson University/Bugwood.org.

Phylum—Arthropoda

Class—Arachnida

(continued)

#### **CHAPTER 1**

#### TABLE 1-1

HONEY BEE (COMMON NAME)*	SOUTHERN BLACK WIDOW (COMMON NAME) <sup>†</sup>
Order—Hymenoptera	Order—Araneae
Family—Apidae	Family—Theridiidae
Genus—Apis	Genus—Latrodectus
Species—mellifera	Species—mactans
Original descriptor—Linnaeus	Original descriptor—Fabricius <sup>‡</sup>

\*Common name accepted by the Entomological Society of America.

<sup>†</sup>Common name accepted by the American Arachnological Society.

<sup>4</sup>The original 1775 description by Fabricius used the genus name Aranea. In later revisions, the southern black widow was placed in a different genus (Latrodectus). This change from the original is indicated by the parentheses surrounding the name of the original descriptor.

It must be recognized that whatever type of classification is used, it is a human construct and thus subject to change. Orders, families, and even classes of organisms may be rearranged following revisions made by taxonomists as new information becomes available through discoveries of new species, better fossil records, and the use of modern molecular genetic techniques.

As our understanding of how different organisms are related has increased, additional groupings have been required. These are most often created by the prefix "sub" or "super." For example, a subclass is a division of a class but will still contain within it one or more orders of the class. A superfamily will contain one or more families within the same order. The taxonomic arrangement used for this book is presented in table 1-2.

TABLE 1-2 Primary taxonomic divisions of the phylum Arthropoda. Orders have been included for the terrestrial or freshwater arthropods that are the focus of this book (classes Arachnida and Hexapoda; subphylum Crustacea in brief).

Subphylum Trilobita-trilobites (fossils only)
Subphylum Chelicerata
Class Merostomata—eurypterids (fossils only) and horseshoe crabs
Class Arachnida—arachnids
Order Scorpiones—scorpions
Order Palpigradi—micro whipscorpions
Order Thelyphonida (Uropygi)—whipscorpions
Order Schizomida—shorttailed whipscorpions
Order Amblypygi-tailless whipscorpions, whipspiders
Order Araneae—spiders
Order Ricinulei—hooded tickspiders
Order Opiliones—harvestmen, daddy longlegs
Order Acari—mites and ticks
Order Pseudoscorpiones—pseudoscorpions
Order Solifugae-windscorpions, sunspiders
Class Pycnogonida—sea spiders
Subphylum Crustacea—crustaceans
Class Cephalocarida

INTRODUCTION TO THE ARTHROPODS

11

#### TABLE 1-2

Class Branchiopoda Order Anostraca—fairy shrimp Order Notostraca—tadpole shrimp Order Conchostraca—clam shrimp Order Cladocera-water fleas Class Ostracoda Class Copepoda Class Mystacocarida **Class Remipedia** Class Tantulocarida Class Branchiura Class Cirripedia Class Malacostraca Order Amphipoda—amphipods Order Isopoda—isopods Order Stomatopoda-mantis shrimp Order Decapoda—lobsters, crayfish, crabs, shrimp Subphylum Atelocerata Class Diplopoda\*-millipedes Class Chilopoda\*-centipedes Class Pauropoda<sup>\*</sup>—pauropods Class Symphyla<sup>\*</sup>—symphylans Class Hexapoda—hexapods (includes insects) Subclass Entognatha<sup>+</sup> Order Protura—proturans Order Diplura-diplurans Order Collembola—springtails Subclass Insecta—insects Order Microcoryphia<sup>‡</sup>—jumping bristletails Order Thysanura<sup>‡</sup>—silverfish Order Ephemeroptera-mayflies Order Odonata-dragonflies and damselflies Order Orthoptera-grasshoppers, crickets, katydids Order Phasmatodea-walkingsticks and leaf insects Order Grylloblattodea-rock crawlers Order Mantophasmatodea—heelwalkers or gladiators Order Dermaptera—earwigs Order Plecoptera—stoneflies Order Embidiina—webspinners Order Zoraptera—zorapterans, angel insects Order Isoptera-termites Order Mantodea-mantids Order Blattodea—cockroaches Order Hemiptera-true bugs, cicadas, hoppers, psyllids, whiteflies, aphids, and scale insects Order Thysanoptera-thrips Order Psocoptera-psocids Order Phthiraptera—lice

(continued)

CHAPTER 1

#### **TABLE 1-2**

Order Coleoptera—beetles Order Neuroptera-alderflies, dobsonflies, fishflies, snakeflies, lacewings, antlions, and owlflies Order Hymenoptera-sawflies, parasitic wasps, ants, wasps, and bees Order Trichoptera-caddisflies Order Lepidoptera-butterflies and moths Order Siphonaptera-fleas Order Mecoptera-scorpionflies Order Strepsiptera-twisted-wing parasites Order Diptera—flies

\*Arthropods that are often referred to as Myriapoda, the myriapods.

<sup>+</sup>The classification of the various entognathous hexapods is subject to debate, although each of the three groups is considered distinct. Some classification schemes consider them as separate subclasses or even classes.

<sup>‡</sup>The orders Microcoryphia and Thysanura (alternately named as Archaeognatha and Zygentoma) consist of insects with primitive features that originated before the development of wings. As such they are sometimes considered together as the Apterygota, in contrast with the other insect orders (Pterygota) that have physical features associated with wings. This arrangement is subject to debate, as many other features of the Thysanura indicate that they are more closely related to the insects that developed wings than to the Microcoryphia.

## Common Name or Scientific Name?

Some insect orders and families, and many individual species of insects, have a common name. This is the familiar insect name in English, in contrast to the more formal scientific name. For example "beetles" is the common name for the order Coleoptera, "swallowtails" is the common name for the butterflies within the family Papilionidae, and "house fly" is the common name for the insect Musca domestica.

Scientific names are universal; they are the same in every country. That is their utility and appeal-although names of genera and even families are sometimes rearranged when new information (now usually genetics) leads to taxonomic revisions. However, most people find it easier to learn and use the common names when discussing local insects. Unfortunately, such common names may be used for very different insects in different locations, thus leading to some confusion. For example, an insect formally known as the armyworm (Mythimna unipuncta) is a common pest caterpillar of grain crops in much of the central

United States. However, when outbreaks of the forest tent caterpillar (Malacosoma disstria) occur in forests of northern Minnesota and Wisconsin and the caterpillars are seen marching across roads, this very different insect is called an "armyworm" and elsewhere other caterpillars seen in bands are often referred as "armyworms." Similarly, an odd group of insects known as Jerusalem crickets are known locally by a wide variety of names such as "children of the earth," "old baldheaded man," and "potato bugs." (In turn, a great number of other generally round-bodied arthropods are known as "potato bugs," including pillbugs and the Colorado potato beetle.) Therefore the use of formally accepted common names provides a means to discuss and write about insects in a manner that allows the identification of the species to be consistently recognized.

The Entomological Society of America attempts to standardize the common names of insects used in the United States in the publication Common Names of Insects and Related Organisms. Common names of arachnids are similarly codified by the American Arachnological Society. Around the world, similar publications have been developed by various professional organizations committed to the study of arthropods.

INTRODUCTION TO THE ARTHROPODS 13



(a)



#### (b)

#### **FIGURE 1-16**

(a) The armyworm, *Mythima unipuncta*, and (b) the forest tent caterpillar, *Malacosoma disstria*, each have formalized common names through the Entomological Society of America. The armyworm is a pest of grain crops, and the forest tent caterpillar feeds on various deciduous trees. During outbreaks, forest tent caterpillars are sometimes referred to as "armyworms," which can cause confusion as to the species in question. Photographs by Frank Peairs and Whitney Cranshaw/Colorado State University.



#### **FIGURE 1-17**

Jerusalem crickets (a), *Stenopelmatus* spp., may locally be called by many different names including "children of the earth," "old baldheaded man," and "potato bug." Among the other arthropods that are sometimes called "potato bugs" are (b) pillbugs, *Armadillidium vulgare*, and (c) the Colorado potato beetle, *Leptinotarsa decemlineata*. Photographs by Ken Gray/Oregon State University, Whitney Cranshaw/Colorado State University, and David Cappaert/Michigan State University/Bugwood.org, respectively.



Abdomen 22, 36-38, 76 Acari (mites and ticks) 10, 99-115 Accessory glands 49 Aedeagus 37, 48 Aedes aegypti 393, 394, 395-397 Aedes species 393-397 African rock crawlers (Mantophasmatodea) 11, 180-181, 441 Africanized honey bees 319-320 Agave worm 373-374 Agramonte, Aristides Louis 395 Alderflies 291, 450 Alexander, C.P. 389 Amblypygi (tailless whipscorpions) 10, 76, 82-83 Ambush bugs 32, 221 American dog tick (Dermacentor americanum) 99, 102, 104 Amphipoda (amphipods) 11, 127-128 Angel insects (Zoraptera) 11, 176-177, 443 Anopheles species 393, 394 Anostraca 11, 128-129 Antennae 29 Antlions (Myrmeleontidae) 293-294, 450 Ants (Formicidae) 236-237, 297, 328-338, 451 Aphid associations 236-237, 330-331, 334-335 Aphids (Aphididae) 29, 202, 233-237, 331, 447 Ant associations 236-237, 330-331, 334-335 Apiculture (beekeeping) 308, 314-320 Apodeme 14, 15 Apolysis 59 Aposematic coloration 18, 346 Apple maggot (Rhagoletis pomonella) 421 Apterygota 141 Arachne 75 Arachnida (arachnids) 10, 75-118 Daddy longlegs (Opiliones) 10, 76, 97-99 Hooded tickspiders (Ricinulei) 10,96-97 Micro whipscorpions (Palpigradi) 10, 80 Mites and Ticks (Acari) 10, 99-115 Pseudoscorpions (Pseudoscorpiones) 10, 115-116 Scorpions (Scorpiones) 10, 78-80, 431 Shorttailed whipscorpions (Schizomida) 10,82 Spiders (Araneae) 10, 75, 76, 77, 83-96

Tailless whipscorpions (Amblypygi) 10, 76, 82-83 Whipscorpions (Thelyphonida) 10, 81-82 Windscorpions, sun spiders (Solifugae) 1, 10, 75, 76, 116-118 Arachnocampa 48 Arachnophobia 77, 341 Araneae (spiders) 10, 75, 76, 77, 83-96 Arbovirus 395, 397 Archaeognatha 12, 141 Argentine ant (Linepithema humile) 334-335 Arizona bark scorpion (Centruroides sculpturatus) 79-80 Armored scales (Diaspididae) 243-244 Army ants 335-337 Army cutworm ("miller moth") 351, 354 Armyworms 12, 351-352 Arthropod classification 5-11 Arthropod diversity and abundance 2 Arthropod ecological roles 3-4 Arthropod physical features 1, 2 Arthropod size 16-17, 42-43, 431-432 Asian citrus psyllid (Diaphorina citri) 240 Assassin bugs (Reduviidae) 221-223 Aster leafhopper (Macrosteles quadrilineatus) 231 Aster yellows 231 Auchennoryncha 212, 225, 447 Autocidal controls 414-415

Bacillus thuringiensis 403-405 Backswimmers (Notonectidae) 214-215 Baldfaced hornet (Dolichovespula maculata) 298, 326-327 Ballooning 86, 90, 91 "Banana spiders" (Phoneutria) 92 Bark beetles (Scolytinae) 288-291 Barklice 210, 211, 445-446 Base temperature 71 Batesian mimicry 347, 349 Beatles, naming of 253-254 Bed bugs (Cimicidae) 46, 223-225 Bees 9-10, 28, 298, 306-320, 324, 451 Beet curly top virus 231 Beet leafhopper (Circulifer tenellus) 231 Beetles (Coleoptera) 11, 252–291, 416, 425-428, 431-433, 448-449 Berlese funnel 140 Binomial nomenclature 9 Biological control 199, 260, 273, 274-275, 285, 335, 362-363

Bioluminescence 266, 267, 268-269 Black Death 381, 382, 384 Black flies (Simuliidae) 402-403 Black widow (see Widow spiders) Blacklegged tick (Ixodes scapularis) 99, 104, 105-107 Blattodea (cockroaches) 11, 32, 59, 182-188, 443-444 Blister beetles (Meloidae) 278-279 Blood 43-44, 84, 173, 175, 257, 272, 278 Blow flies (Calliphoridae) 4, 27, 412-416, 455 Body louse 206, 208, 209 Bogong moth 354 Boll weevil (Anthonomus grandis) 286-288 Bombardier beetles 254-255 Book lungs 77, 84 Booklice 210-211, 445-446 Bot flies (Oestridae) 419-420 Brachycera 389 Brain 51 Brine shrimp (fairy shrimp) 11, 128-129 Brown marmorated stink bug (Halyomorpha halys) 217 Brown recluse spider 92-94 Brown spiders (Loxosceles) 92-94 Brushfooted butterflies (Nymphalidae) 345-348 Bullet ant 324 Bumble, bees (Bombus) 28, 306, 320-321 Butterflies 21, 27, 34, 42, 341-350, 425-430, 433, 452 Caddisflies (Trichoptera) 11, 173-175, 339, 374-376, 453

Camel crickets (Rhaphidophoridae) 31, 167 Camel spiders 117-118 Cantharidin 278-279 Carmine 246 Carpenter ants (Camponotus) 329-330 Carrion beetles (Silphidae) 256-257 Carroll, James 395 Cat flea 279, 380 Cattle grub 420 Cattle tick fever 104-105 Cattle ticks 101, 104-105 Centipedes (Chilopoda) 11, 130-132, 431 Centruroides sculpturatus (Arizona bark scorpion) 79-80 Cephalothorax 22, 76 Cerci 37 Chagas disease 222-223 Chelae 78

For general queries contact webmaster@press.princeton.edu.

.....

Chelicerae 75, 76, 78, 81, 82, 83, 98, 101, 115, 117 Chelicerata 10, 75 Chemoreceptors 54 Chiggers 114-115 Chigoe flea (Tunga penetrans) 379 Chilopoda (centipedes) 11, 130-132, 431 Chinch bugs (Blissus) 58 Chironomid midges (Chironomidae) 175, 390-391, 455 Chrysalis 67, 343 Cibarial pump 225 Cicadas (Cicadidae) 14, 124, 225-229, 447 Circulatory system 43-44 Citrus greening disease (Huanglongbing) 240 Click beetles (Elateridae) 265 Clothes moths 359-360 Cluster flies (Pollenia) 413-414 Cochineal dye 246 Cochineal scales (Dactylopidae) 243, 245-246 Cockroaches (Blattodea) 11, 32, 59, 182-188, 443-444 Cocoon 253, 298, 340, 343, 366, 368, 448, 452-454 Codling moth (Cydia pomonella) 56-57,363 Coleoptera (beetles) 11, 252-291, 416, 425-428, 431-433, 448-449 Collembola (springtails) 2, 11, 42, 136-139, 435 Color production 18-21, 285-286 Colorado potato beetle (Leptinotarsa decemlineata) 282-283 Colorado tick fever 104, 105-107 Common name 12-13 Compound eyes 29, 52-53 Conenose bugs 221-223 Convergent lady beetle (Hippodamia convergens) 273-274 Coprophagy 46 Corn root aphid (Aphis middletoni) 237 Cornfield ants (Lasius) 237 Cottony cushion scale 274-275 Crab louse 207 Crabs 122, 123, 124, 431 Crane flies (Tipulidae) 174, 389-390 Crayfish 123-124 Crickets (Gryllidae) 156, 165-166 Crimson dye 246

Crane flies (Tipulidae) 174, 389 Crayfish 123–124 Crickets (Gryllidae) 156, 165–10 Crimson dye 246 Crochets 340, 341 Crustaceans 10–11, 119–129 Amphipoda (amphipods) 11, 127–128

Anostraca 11, 128-129 Decapoda (decapods) 11, 122-127 Isopoda (isopods) 11, 120-122 Merostomata (horsehoe crabs) 10, 75 Notostraca 11, 128 Pycnogonida (sea spiders) 10,75 Cryptic coloration 21-22 Cryptic species 163 Culex species 393, 394-395, 397-398 Curtice, Cooper 105 Cutworms (Noctuidae) 351-355 Daddy longlegs (Opiliones) 10, 76, 97-99 Damselflies (Odonata) 18, 147-154, 438 Darkling beetles (Tenebrionidae) 18,276-277 Decapoda (decapods) 11, 122-127 Deer flies (Tabanidae) 408-409 "Deer tick" (Ixodes scapularis) 99, 104, 105-107 Degree day 71 Dengue 394, 397 Dermaptera (earwigs) 11, 37, 177-179, 441-442 Dermestid beetles (Dermestidae) 269-271, 416 Diapause 71-73, 74, 273 Dictyoptera 171, 182 Digestive system 44-46 Diplopoda (millipedes) 1, 11, 43, 133-135, 431 Diplura, (diplurans) 11, 136, 140-141.436 Diptera (True flies) 4, 12, 26, 27, 34, 174, 175, 387-422, 455 Dobsonflies (Corydalidae) 291-292, 450 Dolbear's Law 165 Dorsal vessel 44 Dragonflies (Odonata) 1, 35, 147-154, 438 Driver ants (Dorylus) 335-337 Drosophila melanogaster 422 Drywood termites (Kalotermitidae) 196-197 Dung feeders 258, 259-261 Dung rollers 258, 261 Dust mites 115 Dutch elm disease 264, 289-291 Dyes from insects 245-246

Earwigs (Dermaptera) 11, 37, 177–179, 441–442 Ecdysis 59 Ecdysone 59, 69, 70 Egyptian gods and scarabs 258 Elephant beetles 259, 432 Elvtra 33, 253, 448 Embiidina (webspinners) 11, 175-176, 443 Emerald ash borer (Agrilus planipennis) 263, 264 Endocuticle 15, 59, 60 Entognathous hexapods, (Entognatha) 11, 136-141 Collembola (springtails) 2, 11, 42, 136-139, 435 Diplura (diplurans) 11, 136, 140-141, 436 Protura (proturans) 11, 136-137, 435 Entomophagy 124-126 Ephemeroptera (mayflies) 62, 144-147, 173-175, 437 Epicuticle 15, 59 Epidermal cells 59, 60 Epidermis 15, 59 Epipharynx 24 Eriophyid mites 110–111 European corn borer (Ostrinia nubilalis) 361-362 Excretory system 47-48 Exocuticle 15, 59, 60 Exoskeleton 2, 14-23, 59-61, 68,69-70 Eyespot markings 19

Face fly (Musca autumnalis) 417-418 Fairy shrimp (brine shrimp) 11, 128-129 Fat body 44 Fattailed scropions (Androctonus) 79 Field ants (Formica) 331-332 Fire ants (Solenopsis) 333-334 Firebrat (Thermobia domestica) 143 Fireflies (Lampyridae) 265-268 Fishflies 291 Flea beetles (Alticinae) 283-284, 362 Fleas (see also Siphonaptera) 31, 377-384, 386, 454-455 Flower flies (Syrphidae) 41, 411-412 Follicle mites 111-112 Forensic entomology 72, 415–416 Fruit flies (Tephritidae) 419-421

"Gadfly" 419, 420 Gall midges (Cecidomyiidae) 406–407 Gall wasps (Cynipidae) 304–305 Galls 110–111, 236, 239, 250–251, 304–305, 406–407 Gas exchange 37, 39–43 Giant silk moths (Saturniidae) 368–370 Giant water bugs (Belostomatidae) 215–216 Gills 37 Gladiator insects 441 Glassy-winged sharpshooter ton edit Homalodisca vitripennis) 232

Elytra 33, 253, 448 For general queries contact webmaster@press.princeton.edu. (Homalodisca vitripennis) 232

.....

INDEX 477

Glowworms 48, 266, 268-269 Goliath beetles 259, 261, 432-433 Gorgas, William 395 Gossamer 91 Grain moths 360-361 Grape phylloxera (Daktulosphaira vitifoliae) 237-238 Grasshoppers (Acrididae) 20, 24, 32, 63, 156-162, 439 Greenhouse whitefly (Trialeurodes vaporariorum) 240-241 Griffinflies 43, 148, 431 Ground beetles (Carabidae) 31, 254-256 Grylloblattodea (rock crawlers) 179-180,441 Gypsy moth (Lymantria dispar) 355–357 Haldane, J.B.S. 253 Halteres 34, 387, 455 Hamuli 296, 451 Hard ticks (Ixodidae) 101-107 Harvester ants (Pogonomyrmex) 324, 330, 332-333 Hawk moths (Sphingidae) 371-373 Head 23-29 Head louse 204-206 Heelwalkers (Mantophasmatodea) 11, 180-181, 441 Hellgrammite 291-292 Hemelytra 33, 212-213 Hemiptera 29, 212-247, 447 Hemocyanin 84 Hemoglobin 43, 84, 175 Hemolymph 43-44 Hercules beetles 261 Hessian fly (Mayetiola destructor) 406 Heteroptera (true bugs) 213-224, 447 Hexapoda (hexapods) 11-12, 136, 435-456 Hilltopping 329 "Hobo" spider (Tegenaria agrestis) 94 Homoptera 212 Honey bee (Apis mellifera) 9-10, 16, 28, 298, 306, 308-320, 324 Castes 310-311 Diseases, pests 315-318 Honey 308, 313-315 Swarming 311, 319-320 Wax production 309, 311, Honeydew 126, 233, 236, 237, 239, 240, 330-331, 334 Hooded tickspiders (see Ricinulei) Hormones 43, 58, 59, 68, 70, 357 Horn fly (Haematobia irritans) 418 Hornet (Vespa) 327 Horntails 297, 300-301 Hornworms (Sphingidae) 371-373 Horse flies (Tabanidae) 408–409, 455 regeneral queries contact webmaster@press.princeton.edu. Leafrollers (Tortricidae) 363–365

Horseshoe crabs (Merostomata) 10, 75 House fly (Musca domestica) 12, 27, 34, 417-418 Human bot fly (Dermatobia hominis) 419-420 Human flea 380 "Hummingbird moths" 372 Hunting wasps (Sphecidae) 322-323 Hymenoptera 296-338, 451 Hypopharynx 25, 26, 27

Indianmeal moth (Plodia interpunctella) 360-361 Insect growth regulators 69-70, 357 Insect orders Archaeognatha 12, 141 Blattodea (cockroaches) 11, 32, 59, 182-188, 443-444 Coleoptera (beetles) 11, 252–291, 416, 425-428, 431-433, 448-449 Dermaptera (earwigs) 11, 37, 177-179, 441-442 Embiidina (webspinners) 11, 175-176, 443 Ephemeroptera (mayflies) 62, 144-147, 173-175, 437 Grylloblattodea (rock crawlers) 179-180,441 Hemiptera (true bugs, aphids, scale insects, cicadas, etc.) 29, 212-247, 447 Homoptera 212 Hymenoptera (bees, wasps, ants, sawflies) 296-338, 451 Isoptera (termites) 4, 45, 46, 188-198,444 Lepidoptera (moths, butterflies) 12, 16, 21, 339-373, 425-430, 433-434, 452 Mantodea (mantids) 11, 32, 50, 198-201, 445 Mantophasmatodea (heelwalkers) 11, 180-181, 441 Mecoptera (scorpionflies) 11, 37, 377, 384-386, 454 Megaloptera 291-292 Microcoryphia (jumping bristletails) 11, 141-142, 436 Neuroptera (lacewings, dobsonflies, snakeflies, owlflies, etc.) 11, 291-295, 450 Notoptera 179 Odonata (damselflies and dragonflies) 1, 11, 18, 35, 43, 65, 147-154, 438 Orthoptera (grasshoppers, crickets, katydids) 11, 20, 24, 31, 32, 48,

Phasmatodea (walkingsticks and leaf insects) 11, 43, 168-170, 431, 440 Phthiraptera (lice) 202-209, 446 Plecoptera (stoneflies) 11, 63, 171-174, 442 Psocoptera (booklice, barklice) 202, 210-211, 445-446 Siphonaptera (fleas) 31, 377-384, 386, 454-455 Strepsiptera (twisted-wing parasites) 423-424, 456 Thysanoptera (thrips) 247-251, 448 Thysanura (silverfish) 11, 61, 142-143, 437 Trichoptera (caddisflies) 11, 173-175, 339, 374–376, 453 Zoraptera (Angel insects) 11, 176-177, 443 Zygentoma 12, 142 Insecticide resistance 109, 240, 241, 242-243 Instar 58 Iron-gall ink 304-305 Isopoda (isopods) 11, 120–122 Isoptera (termites) 4, 45, 46, 188–198, 444 Japanese beetle (Popillia japonica) 262 Jerusalem crickets (Stenopalmatidae) 12, 162-163, 439 Jumping bristletails (Microcoryphia) 11, 141-142, 436 Jumping spiders (Salticidae) 77, 89 Juvenile hormone 68, 69, 70, 357 Katydids (Tettigoniidae) 23, 48, 163-165, 439-440 Khepri 258 Kilbourne, F.L. 105 "Killer bees" 319-320 "Kissing bugs" 221-223 Labium 24-28, 212, 248 Labru 24, 26-28, 212, 248 Lac scale (Kerridae) 246-247 Lacewings (Chrysopidae, Hemerobiidae) 293, 445-446 Lady beetles (Coccinellidae) 60, 271-276, 425-426 Langstroth, Lorenzo 314-415 Lazear, Jesse 395 Leaf beetles (Chrysomelidae) 282-286 Leaf insects 168, 169, 440 Leafcutter bees (Megachile) 4, 306-307 Leafcutting ants (Atta) 5, 337-338 Leaffooted bugs (Coreidae) 218-220 Leafhoppers (Cicadellidae) 213, 230-232

.....

Ovaries 49

"Leatherjackets" 390 Legionary ants (Eciton) 335-337 Legs 30-31, 435-456 Lepidoptera 12, 16, 21, 339-373, 425-430, 433-434, 452 Lerps 239 Lice (Phthiraptera) 202-209, 446 Light attraction 353 Light perception 52-53 Linnaeus, Carolus 8, 9 Little Miss Muffet 78 Lobster 119, 431 Locusts 159-162, 228 Lone star tick (Amblyomma americanum) 99, 102, 103, 104 Longhorned beetles (Cerambycidae) 279-282, 431 "Lovebug" 405-406 Lyme disease 104, 105-107 Maggot therapy 413 Makech 277 Malaria 394, 396-400 Malpighian tubules 45, 47-48, 253, 293 Mandible 24-28, 212, 248 Mandibulata 76 Mantidflies (Mantispidae) 294 Mantids (Mantodea) 11, 32, 50, 198-201,445 Mantodea (mantids) 11, 32, 50, 198-201, 445 Mantophasmatodea (heelwalkers) 11, 180-181, 441 March flies (Bibionidae) 405-406 Mason bees (Osmia) 307 Maxillae 24-28, 212, 248 May/June beetles 261-262 Mayflies (see also Ephemeroptera) 62, 144-147, 173-175, 437 Mealybugs (Pseudococcidae) 243, 245 Mechanoreceptors 54 Mecoptera (scorpionflies) 11, 37, 377, 384-386, 454 Mediterranean fruit fly (Ceratitis capitata) 415, 421 Megaloptera 291-292 Merostomata 10,75 Metallic wood borers (Buprestidae) 262-264 Metamorphosis 58, 61-69 Ametabolus development 61 Anamorphic development 68, 132, 134 Complete metamorphosis 64, 65-68 Hemimetabolous development 61-62, 64,65 Holometabolous development 64, 65-68 Simple metamorphosis 61-62, 64, 65

Mexican jumping bean 365 Mezcal worm 373-374 Micro whipscorpions (Palpigradi) 10, 80 Microcoryphia (jumping bristletails) 11, 141-142, 436 Millipedes (Diplopoda) 1, 11, 43, 133-135,431 Mimicry 346-347, 349-350, 411 Mole crickets (Grylloptalidae) 32, 168 Molting 15, 18, 59-61, 68, 69-70 Monarch butterfly (Danaus plexippus) 345-348, 425-428 Mormon cricket (Anabrus simplex) 125, 164-165 Morpho butterfly 21 "Mosquito hawk" 389 Mosquito repellents 401-402 Mosquitoes (Culicidae) 24, 34, 391-402 Moths 16, 227, 34, 341-343, 351-374, 433-434, 452 Mottephobia 341 Mouffet, Thomas 78 Mound-building termites (Termitidae) 197-198 Mouthparts 24-28, 212-214, 247-248, 339, 340-341, 388-389, 448 Mullerian mimicry 346 Multicolored Asian lady beetle (Harmonia axyridis) 273-274 Muscid flies (Muscidae) 417-418 Mycetomes 46 Myriapoda 129

Nagana 409-411 Nematocera 389 Nervous system 50-53 Neuroendocrine system 58 Neuroptera 11, 291-295, 450 Neurosecratory cells 51 Neurotransmitter 50, 52 Notoptera 179 Notostraca 11, 128

#### Ocelli 29-30 Ochlerotatus species 392, 393 Odonata (damselflies and dragonflies) 1, 11, 18, 35, 43, 65, 147-154, 438 Onchocerciasis (river blindness) 403 Opiliones (daddy longlegs) 10, 76, 97-99 Opisthosoma 76 Orbweaver spiders (Araneidae) 84, 85, 86, 87, 89 Oriental fruit fly (Bactrocera dorsalis) 415, 421 Oriental rat flea 380, 381 Orthoptera 11, 20, 24, 31, 32, 48,

Ovipositor 37, 38 Owlflies (Ascalaphidae) 294-295, 450 Oxygen transport by blood 43, 84, 175 Pain perception 50 Painted lady (Vanessa cardui) 345 "Palmetto bug" 182 Palpigradi (micro whipscorpions) 10, 80 Paper wasps (Polistes) 324, 327-328 Parasitic Hymenoptera 38, 297, 301-303 Pauropoda (pauropods) 11, 132 Pectines 78 Pedipalps 76, 78, 80, 81, 82, 115, 117 Peppered moth (Biston betularia) 21–22 Periodical cicadas (Magicicada) 226-228 Peritrophic membrane 45 Pesticide resistance 109, 240, 241, 242-243 Phase polymorphism 159, 164 Phasmatodea (walkingsticks and leaf insects) 11, 43, 168-170, 431, 440 Pheromones 54-56, 357 Phoresy 116, 420 Phthiraptera (lice) 202-209, 446 Phylogenetics 6 Phytoseiid mites (Phytoseiidae) 109 Pierce's disease of grape 231-232 Pillbug 12, 120–122 Plague 380-384 Plannipenia 291, 293-295 Plant bugs (Miridae) 219-220 Plasmodium 398-400 Plecoptera (stoneflies) 11, 63, 171-174, 442 Pollination 3-4, 307, 309, 317, 321 Polydnaviruses 303 "Potato bug" 12 Potato/tomato psyllid (Bactericera cockerelli) 239-240 "Praying mantid" 199 Proboscis 212 Procuticle 15, 59, 60 Prolegs 300, 340-341, 451, 452 Propolis 309 Prosoma 76 Protura (proturans) 11, 136–137, 435 Pseudoscorpions (Pseudoscorpiones) 10, 115-116 Pseudoscorpiones (pseudoscorpions) 10, 115-116 Psocoptera (booklice, barklice) 202, 210-211, 445-446 Psyllids (Psyllidae, Triozidae) 239-240 Pupa 63, 66, 241, 248-249, 253, 298, For general queries contact webmaster@press.princeton.edu. 340, 343, 378, 389, 448, 452–455

.....

INDEX 479

Puparia 389 Pycnogonida (sea spiders) 10, 75 Rattailed maggot 41, 411 Reed, Walter 395 Reflex bleeding 173, 272 Resilin 15 Reproductive system 48-49 Rhaphidioptera 291, 292-293 Ricinulei (hooded tickspiders) 10, 96-97 "River blindness" 403 Robber flies (Asilidae) 409 Rock crawlers (see Grylloblattodea) 441 Rocky Mountain locust (Melanoplus spretus) 161-162 Rocky Mountain spotted fever 104 Rocky Mountain wood tick 102, 103, 104 "Roly-poly" 12, 120-122 Rove beetles (Staphylinidae) 257-258 Sawflies 297, 298, 299-300, 340, 451 Scabies mites (Sarcoptidae) 112-113 Scale insects (Coccoidea) 243-247. 274-275,447 Scarab beetles (Scarabaeidae) 258-262, 432-433 Scarlet 246 Schizomida (shorttailed whipscorpions) 10,82 Scientific name 8, 12 Sclerite 14, 32 Sclerotization 59,60 Scorpiones (scorpions) 10, 78-80, 431 Scorpionflies (see also Mecoptera) 454 Scorpions (Scorpiones) 10, 78-80, 431 Screwworm (Cochliomyia hominvorax) 413-415 Sea scorpion 431 Sea spiders (Pycnogonida) 10, 75 Setae 16, 340 Seventeen-year cicadas (Magicicada) 226-228 Shellac 246-247 Shorttailed whipscorpions (Schizomida) 10,82 Shrimp 124, 125, 127, 128-129 Silk 84-88, 90, 91, 253, 293, 298, 309, 329, 339, 340, 366-370 Silkworm (Bombyx mori) 366-367 Silverfish 61, 62, 142-143, 437 Siphonaptera (fleas) 31, 377-384, 386, 454-455 Skippers (Hesperiidae) 339, 341-343 Slave-making ants 332 Sleep 74 Sleeping sickness 409-411 For general gueries contact webmaster@press.princeton.edu.

Small fruit (vinegar) flies (Drosophilidae) 17,422 Smith, Theobold 104 Snakeflies 292-293 "Snow fleas" 139 Social insects 186, 188, 251, 298-299, 303-308, 315-316, 320-321, 324-325, 326, 328 Sod webworms 361 Soft ticks (Argasidae) 104, 107-109 Soft scales (Coccidae) 126, 243, 244 Solifugae (windscorpions, sun spiders) 1, 10, 75, 76, 116-118 Sound perception 54, 156, 163 Sound production 156, 162, 163, 165-166, 168, 173 Sowbug 120-122 "Spanish fly" 279 Spermatheca 49 Spermatophore 48, 78, 435-437 Sphinx moths (Sphingidae) 371-373 Spittlebugs (Cercopidae) 229-230 Spider mites (Tetranychidae) 109-110 Spider wasps (Pompilidae) 322-323 Spiders (Araneae) 10, 75, 76, 77, 83-96 Spiracles 37, 40, 42 Springtails (Collembola) 2, 11, 42, 136-139, 435 Stable fly (Stomoxys calcitrans) 26, 418 Stemmata 30 Sterile insect technique (SIT) 414-415 Sternorryhncha 212, 232, 447 Sticktight flea 378-379 Stinging hairs 370-371 Stinging insects 298, 323-324, 325-327, 331, 333-334 Stink bugs (Pentatomidae) 213, 217-218 Stoneflies (Plecoptera) 11, 63, 171-174, 442 Strepsiptera (twisted-wing parasites) 423-424, 456 Stylet bundle 212 Subterranean termites (Rhinotermitidae) 193-196 Sun spiders (Solifugae) 1, 10, 75, 76, 116-118 Swallowtails (Papilionidae) 346-348, 425-429, 433 Swarming 311, 319-320, 328, 330, 333 Sweat bees 306, 324 Sweetpotato whitefly (Bemisia tabaci) 241 Sydney funnelweb spider 92 Symbionts 45, 46, 193, 198 Symphyla (symphylans) 132-133 Systematics 5-6

Tadpole shrimp 128

Tailless whipscorpions (Amblypygi) 10, 76, 82-83 Tarantism 95-96 Tarantula hawk 19, 323, 324 Tarantulas 86, 94-96, 431 Taxonomy 5-12 Tegmina 33, 155, 183, 199, 439, 440, 443, 447 Telson 78 Temperature Adaptation to cold 180 Color and 19-20 Cricket chirp rate and 165 Development rate and 71-72 Tent caterpillars (Lasiocampidae) 12, 358 Termites (Isoptera) 4, 45, 46, 188-198, 444 Testes 48 Thatcher ants (Formica) 331-332 Thelyphonida (whipscorpions) 10, 81-82 Thigmotactic 178 Thorax 30-36 Thrips (see Thysanoptera) Thysanoptera (thrips) 247-251, 448 Thysanura 11, 61, 142-143, 437 Tick paralysis 104 Tick removal 103 Tick-borne relapsing fever 104, 109 Tiger beetles (Cicindellinae) 24, 255-256 Tiger moths 354-355, 358-359 Tortoise beetles 285-286 Tracheal system 39-42 Traumatic insemination 224 Tree crickets 165, 166 Trichoptera (caddisflies) 11, 173-175, 339, 374-376, 453 Trilobites 10, 128 Triungulin 278, 294, 424, 456 Trophyllaxis 193, 444 True flies 387-422, 455 Trypanosoma cruzi 222-223 Tsetse flies (Glossina) 26, 409-411 Tussock moths (Lymantriidae) 355-357 Twisted-wing parasites 456 Tympanal organs 54, 156, 163 Typhus 207, 208-209 Uropygi (see Thelyphonida) Urticating hairs 370-371 Varroa mites 317-320

Vectors of animal pathogens Black fly vectored pathogens 403 Flea vectored pathogens 380-384 Kissing bug vectored pathogens 222 Louse vectored pathogens 207, 208-209 Mite vectored pathogens 115

480 INDEX

Vectors of animal pathogens (continued) Mosquito vectored pathogens 394-400 Tick vectored pathogens 103-107 Tsetse fly vectored pathogens 409-411 Vectors of plant pathogens Aphid vectored pathogens 236 Bark beetle vectored pathogens 289-291 Horntail vectored pathogens 301 Leafhopper vectored pathogens 231-232 Longhorned beetle vectored pathogens 281 Psyllid vectored pathogens 239-240 Thrips vectored pathogens 249-250 Whitefly vectored pathogens 241 Vectors of polydnaviruses 303 Vedalia beetle 274-275

Viceroy (*Limenitis archippus*) 346–347 Vinegar flies (Drosophilidae) 17, 422 Vinegaroons (Thelyphonida) 10, 81–82 Von Frisch, Karl 312

Walkingsticks 43, 168–170, 431, 440
Wasps 38, 297, 298, 301–305, 322–328, 451
Water boatmen (Corixidae) 31, 214–215
Water quality and insects 171, 173–175
Water striders (Gerridae) 17, 214
Wax production 309, 311, 320
Weaver ants (*Oecophylla*) 335
Webspinners (Embidiina) 11, 175–176, 443
Weevils (Curculionidae) 286–291
West Nile Virus 394, 397–398
Wetas (Anostostomatidae) 167–168, 432
Whipscorpions (Thelyphonida) 10, 81–82
Whipspiders (Amblypygi) 10, 76, 82–83

White admiral (Limenitis arthemis) 430 Whiteflies (Aleyrodidae) 240-241, 447 Whitetailed spiders (Lampona) 94 Widow spiders (Latrodectus) 9-10, 87, 88, 91-92, 95 Windscorpions (Solifugae) 1, 10, 75, 76, 116-118 Wings 32-36, 62, 148, 153, 213, 247, 252-253, 296, 339, 340, 387-388, 435-456 Wolf spiders (Lycosidae) 89, 90, 95, 135 Woollybears 358-359 Yellow fever 393, 395-397 Yellowjackets (Vespula) 29, 324-326 Yellowlegged sac spiders 94 Yucca moths 373

Zoraptera (Angel insects) 11, 176–177, 443 Zygentoma 12, 142